

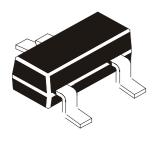


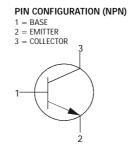


An ISO/TS 16949, ISO 9001 and ISO 14001 Certified Company

NPN EPITAXIAL PLANAR SILICON TRANSISTOR

CMBT847 SOT23





MARKING: AS BELOW

DESCRIPTION	SYMBOL		VALUE			UNIT
Collector -Base Voltage	VCBO		50			V
Collector -Base Voltage Collector -Emitter Voltage	VCEO		50 50			V
Emitter Base Voltage	VEBO		6.0			V
Collector Current	IC		200			mA
Collector Current Collector Power Dissipation	PC		150			mW
Operating And Storage Junction	Tj, Tstg		-55 to +150	1		deg C
Femperature Range	1), 1319		33 10 1 130	,		acg C
ELECTRICAL CHARACTERISTICS (Ta=	25 dea C unl	ess otherwise specific	2d)			
DESCRIPTION		TEST CONDITION	MIN	TYP	MAX	UNIT
Collector -Emitter Voltage	VCEO	IC=100uA, IB=0	50	-	-	V
Collector Cut off Current	ICBO	VCB=50V, IE=0	-	-	100	nA
Emitter Cut off Current	IEBO	VEB=6V, IC=0	-	-	100	nA
DC Current Gain	hFE(1)	IC=1mA,VCE=6V	150	-	800	
	hFE(2)	IC=0.1mA,VCE=6V	50	-	-	
Collector Emitter Saturation Voltage	VCE(Sat)	IC=100mA,IB=10mA	-	-	0.30	V
Base Emitter Saturation Voltage	VBE(Sat)	IC=100mA,IB=10mA	-	-	1.0	V
Dynamic Characteristics	, ,					
Transition Frequency	ft	VCE=6V,IC=10mA,	-	200	-	MHz
Collector Output Capacitance	Cob	VCB=6V, IE=0	-	2.5	-	pF
, ,		f=1MHz				·
Noise Figure	NF	VCE=6V, IE=0.1mA	-	-	15	dB
-		f=1kHz, Rg=2kohms				
CLASSIFICATION	E	F	G			
hFE(1)	150-300	250-500	400-800			

NF

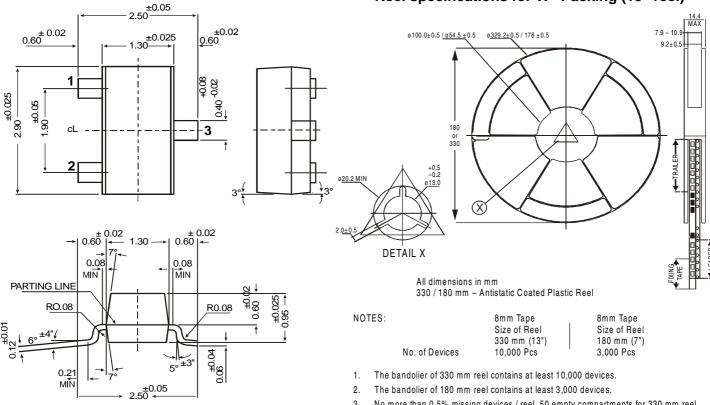
NG

ΝE

MARKING

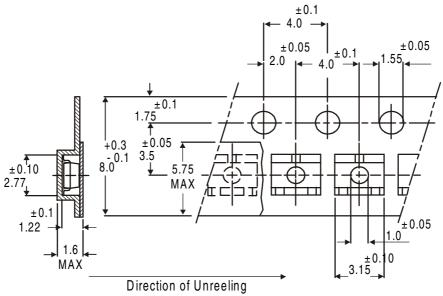
SOT-23 Formed SMD Package

SOT-23 Package Reel Information Reel specifications for W" Packing (13" reel)



- No more than 0.5% missing devices / reel. 50 empty compartments for 330 mm reel.
 empty compartments for 180 mm reel.
- Three consecutive empty places might be found provided this gap is followed by 6 consecutive devices.
- The carrier tape (leader) starts with at least 75 empty positions (equivalent to 330 mm). In order to fix the carrier tape a self adhesive tape of 20 to 50 mm is applied. At the end of the bandolier at least 40 empty positions (equivalent to 160 mm) are there.

Tape Specification for SOT-23 Surface Mount Device



All dimensions in mm

Packing Detail

Tuoking Dotain											
PACKAGE	STANDARD PACK		INNER CARTON BOX		OUTER CARTON BOX						
	Details	Net Weight/Qty	Size	Qty	Size	Qty	Gr Wt				
S0T-23 T&R	3K/reel	136 gm/3K pcs	3" x 7.5" x 7.5" 9" x 9" x 9"		17" x 15" x 13.5" 19" x 19" x 19"	192.0K 408.0K	12 kgs 28 kgs				
	10K/reel	415 gm/10K pcs	13" x 13" x 0.5"	10.0K	17" x 15" x 13.5"	300.0K	16 kgs				

Notes

Disclaimer

The product information and the selection guides facilitate selection of the CDIL's Discrete Semiconductor Device(s) best suited for application in your product(s) as per your requirement. It is recommended that you completely review our Data Sheet(s) so as to confirm that the Device(s) meet functionality parameters for your application. The information furnished on the CDIL Web Site/CD is believed to be accurate and reliable. CDIL however, does not assume responsibility for inaccuracies or incomplete information. Furthermore, CDIL does not assume liability whatsoever, arising out of the application or use of any CDIL product; neither does it convey any license under its patent rights nor rights of others. These products are not designed for use in life saving/support appliances or systems. CDIL customers selling these products (either as individual Discrete Semiconductor Devices or incorporated in their end products), in any life saving/support appliances or systems or applications do so at their own risk and CDIL will not be responsible for any damages resulting from such sale(s).

CDIL strives for continuous improvement and reserves the right to change the specifications of its products without prior notice.



CDIL is a registered Trademark of

Continental Device India Limited

C-120 Naraina Industrial Area, New Delhi 110 028, India.

Telephone + 91-11-579 6150 Fax + 91-11-579 9569, 579 5290

e-mail sales@cdil.com www.cdil.com